



# A Mineral Property Bank

Exploration – Diversification – Mining – Royalties

TSX: GMX - OTCQX: GLBXF - FSE: G1MN

September 2018

### **Forward-Looking Statements**



Except for historical information, this presentation may contain certain "forward-looking statements". These statements may involve a number of known and unknown risks and uncertainties and other factors that may cause the actual results, level of activity and performance to be materially different from the expectations and projections of Globex.

No assurance can be given that any events anticipated by the forward-looking information will transpire or occur, or if any of them do so, what benefits Globex will derive from them.

A detailed discussion of the risk factors relating to Globex is available in Globex's Annual Information Form, available at www.sedar.com and at the Corporation's web site at <a href="https://www.globexmining.com">www.globexmining.com</a>.

References to reserves or resources if NI 43-101 or JORC conformable will be indicated as such. If not so indicated, they are historical and have not been verified by Globex's professional staff and should not be relied upon.





# ON THE



#### **Business Model**



#### **BASE METALS** (POLYMETALLIC)

**Copper • Zinc • Lead,** Nickel • (Gold • Silver)

#### **PRECIOUS METALS**

Gold • Silver • Platinum **Palladium** 

#### **SPECIALTY METALS & MINERALS**

Manganese • Rare Earths Mica • Iron • Feldspar Titanium • Lithium • Talc MgO • Molybdenum **Bismuth • Silica** 



#### **PROPERTY ROYALTIES SALES & OPTIONS**

Gold • Silver • Copper Zinc • Lithium • Silica Manganese • Feldspar

- Diversified
- Low political risk focused in Eastern Canada, Germany and the U.S.A.
- Revenue from Royalties, Options and Joint **Ventures**
- No debt

#### **Business Model**



- Mineral Property Bank/Incubator
- Specializing in acquisitions
- Asset upgrading through exploration and intellectual input
- Revenue through Options, Sales and Royalties
- Income = less share dilution, increased exploration expenditure, less shareholder risk, avoiding debt
- Increased property portfolio value



#### Globex Current Profile





**GLOBEX - THE BASICS** 

History of Minimal Share Dilution

# Shares Issued 52,013,077 (no rollbacks)

Shares, Fully Diluted 55,435,577

± 9.68 % owned by Management

Professional board and management

3 senior geologists, 1 mining accountant and 1 senior finance professional)

Listings

**GMX** (Canada) **Toronto Stock Exchange** 

**G1MN** (Germany) Frankfurt Stock Exchange

(Frankfurt, Stuttgart, Berlin, Munich,

Tradegate and Lang & Schwarz)

**GLBXF** (USA) **OTCQX International** 

#### Management and Directors



**Jack Stoch** President and CEO - + 40 years of experience

P.Geo, Accredited Director

Ian Atkinson Director - + 40 years of experience

P.Geo, M.Sc., A.K.C., D.I.C.

Director Kinross, until 2015 President Centerra Gold

Former senior positions: Hecla, Battle Mountain Gold, Hemlo Gold Mines,

Noranda Group

**Johannes** H.C. Van Hoff Director – International Financial Professional, Chairman NS Gold Corp. Former senior positions – Chairman & Senior Executive Officer Soros Funds Ltd., PVF Pension Funds, Paribas Capital Markets, Bankers Trust. Roles included: Manager, Senior Risk Manager, Deputy Head of Global Equity Derivations, Managing Director, M&A Arbitrage, derivatives arbitrage and Capital Investments.

Dianne Stoch


**Accredited Director** Accountant (Corporate Planner, Senior Account Analyst, Revenue Planner – Noranda Mines for 18 years)

Chris Bryan

Director – Retired Geologist and Mining Analyst Previously VP, Director and Portfolio Manager Bolton Tremblay Mining Analyst /Portfolio Manager Caisse Depot Placement Quebec

#### **Diversified Mineral Assets**





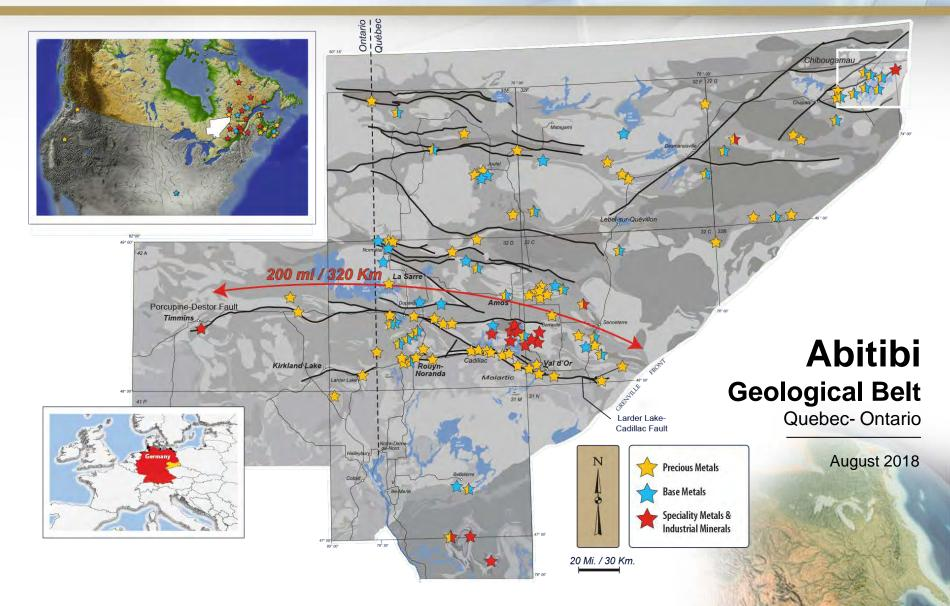
Assets include over 40 Former Mines

156	Projects
78	<ul><li>Precious Metals</li><li>Gold, Silver, Platinum, Palladium</li></ul>
52	<ul><li>Base Metals &amp; Polymetallic</li><li>Copper, Zinc, Lead, Nickel (Gold, Silver)</li></ul>
26	<ul> <li>Specialty Metals &amp; Minerals</li> <li>Talc, Iron, Lithium, Beryl, Magnesium Oxide,         Manganese, Mica, Molybdenum, Rare Earths,         Titanium, Silica, Bismuth, Pyrophyllite, Vanadium,         Antimony, Feldspar,</li> </ul>
53	Royalties
12	<ul> <li>Active options</li> <li>Cash payments</li> <li>Share payments</li> <li>Exploration &amp; Development expenditures</li> <li>Gross Metal Royalty</li> </ul>
52	Historical or NI 43-101 Resources

Note: Some properties have been combined due to proximity or infill staking

## **Diversified Mineral Holdings**





### Globex Property Criteria





All GLOBEX properties possess one or more key attributes:

- Historical or NI 43-101 Resource
- Drill intersections of Economic Interest
- Past production
  - Mineralized showings or drill targets
    - geophysical, geochemical, geological
  - Location on major ore localizing structures or in prolific mining camps
    - ex. Cadillac Break, Porcupine-Destor Break, Noranda, Val d'Or, Joutel, Malartic, Chibougamau and Timmins Mining Camps, etc.

#### Growth – Recent Examples



#### Acquiring high potential assets



Francoeur Arntfield Gold Mines



Very high grade GOLD values at surface in Waswanipi area



Multiple Cu-Ni zones over 6 km strike length



Manganese and Vanadium New Brunswick and Quebec



Two high grade Rare Earth properties



Inferred Gold Resource **New Brunswick** 



Four lithium projects in Quebec and Nova Scotia



Eight silica properties Newfoundland and Quebec

#### **Production Potential**







Mid Tennessee Zinc Royalty (Nyrstar) Production mining and processing started May 2017 First Royalty payment July 2017 Projected annual revenue \$1.5 - \$2 million per year



#### MEDIUM TERM POTENTIAL

**Authier Lithium Royalty (Sayona Mining)** Definitive Feasibility Study early 2018. Initial Mine Life +17 years outlined, IRR 39%, 26,000 m drilled 20.46 Mt.



Magusi Cu, Zn, Au, Ag Deposit Production Scenario completed by third party Discussing option terms with third party

**Bell Mountain** 

Eros Resources has been studying putting our Au, Ag deposit in Nevada into production. Globex holds an Advance Royalty and a 3% GMR. Royalty may be expropriated by US Government in 2021




#### **EXPLORATION**

- By Globex Mining Enterprises Inc.
- By Renforth, Tres Or, Sphinx, Nyrstar, Integra, Rogue, Secova, Chalice, Enforcer Gold, Great Thunder, Manganese X Energy, Galway, Opawica, Enerspar, Vanadium One Energy, Sayona, Khalkos/Dundee Precious Metals etc.

#### Middle Tennessee Mines, USA





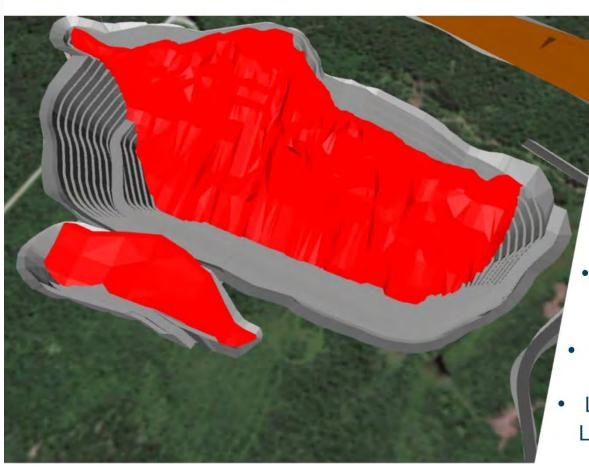
Reserves	Commodity	Proven Ore Reserves 2017	Probable Ore Reserves 2017	Total Ore Reserves 2017	
	(Mt)	0.28	3.18	3.46	
	Zn (%)	3.30	3.30	3.30	
		Measured Mineral	Indicated Mineral	Measured /Indicated Mineral	Inferred Mineral
Resources	Commodity		Resources 2017		Resources 2017
	(Mt)	0.28	3.86	4.41	16.35
	Zn (%)	3.70	3.50	3.50	3.40

- 3 Mines
  - > Gordonville
  - > Elmwood
  - Cumberland
  - \* Stonewall Project
- Operating for over 50 years
- ❖ Start-up May 2017
  - May-June 77,000 t milled 5,000 t concentrate
  - > Anticipated average 50,000 t annual zinc concentrate
- At current zinc price, Globex has a 1.4% Gross Metal Royalty

## Authier – Lithium Royalty Project, Quebec



## Simple, Open-Cut Mining Operation




- Simple Mining Method Truck and shovel operation
- **Competitive Mining Costs** A\$3.23/tonne average LOM
- Low Capex Mining Fleet Leased
- Conservative geotechnical assumptions - 55° pit slope
- Life-of-Mine 17 years
- Large, thick tabular body LOM waste to ore ratio 6.95:1

Sayona Mining Limited Investor Presentation (see disclaimer)

## Authier – Lithium Royalty Project, Quebec



#### Conventional Process Flow-Sheet



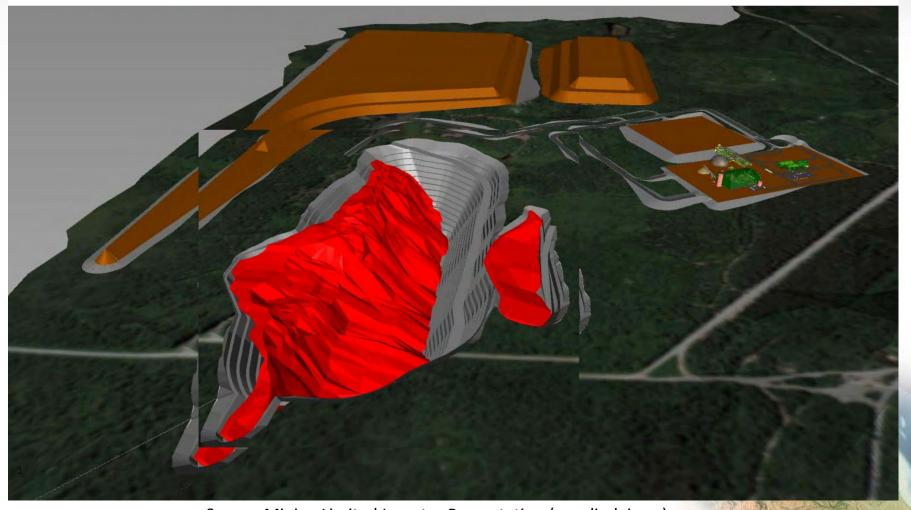
- Conventional process flow-sheet - crush, grind and flotation
- **Cash Operating Costs** A\$19.40/t ore life-of-mine
- 82% recovery to a 6.00% Li2O concentrate
- 700,000 tpa processing capacity
- **96 Kt/yr** Li<sub>2</sub>O concentrate
  - **Dry Tailings** simplifies approvals

Sayona Mining Limited Investor Presentation (see disclaimer)

## Authier – Lithium Royalty Project, Quebec



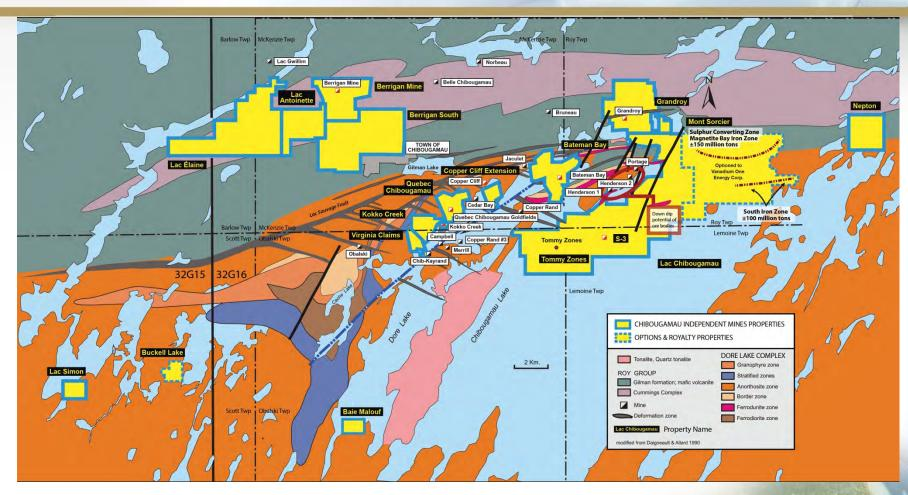
## Authier Project Site Layout



Sayona Mining Limited Investor Presentation (see disclaimer)

## Chibougamau Area Royalty Property, Quebec





- 5 former copper-gold mines
- 3 extensions of copper-gold mines
- 2 unmined deposits (1 Cu, Au, 1 Zn, Au, Ag)
- +273 million tonnes, Iron, Titanium, Vanadium deposits
- Numerous drill-ready targets

#### **Historical Production**

**47.6 Million Tons** 

### Chibougamau Area Royalty Property, Quebec

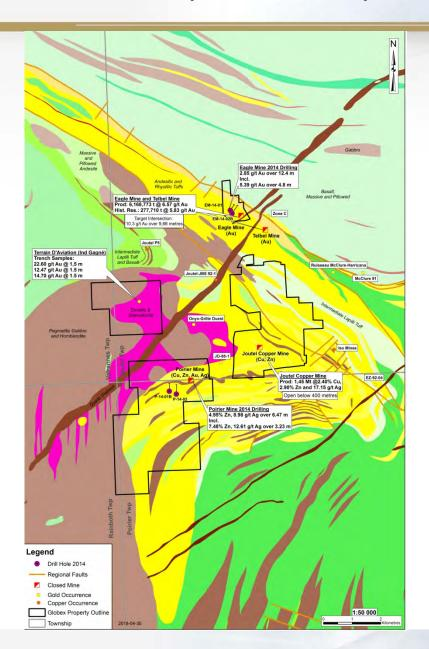


#### **Significant Gold Intersections Within Previous Drilling** Surface diamond drill holes Berrigan Property 32G16

Hole#	From	То	Interval	% Zn	% Cu	Au g/t	Ag g/t	Hole#	From	То	Interval	% Zn	% Cu	Au g/t	Ag g/t
A-005	131.4 m	140.2 m	8.8 m	5.70%		6.96 g/t		U-02	44.9 m	45.6 m	0.7 m	2.95%		17.81 g/t	89.74 g/t
A-010	97.3 m	105.2 m	7.9 m	4.43%		4.94 g/t	25.36 g/t		90.4 m	91.4 m	1.0 m	13.80%		26.72 g/t	58.91 g/t
A-016	18.9 m	21.2 m	2.3 m	1.51%		6.43 g/t			95.8 m	108.7 m	12.9 m	5.75%		3.11 g/t	15.17 g/t
	76.2 m	77.7 m	1.5 m	3.45%		8.91 g/t		U-03	8.2 m	16.6 m	8.4 m	13.09%		6.98 g/t	20.71 g/t
A-061	91.6 m	100.6 m	9.0 m	3.76%	0.16%	3.00 g/t	17.24 g/t		49.4 m	64.0 m	14.4 m	8.69%		3.41 g/t	17.49 g/t
	107.1 m	115.7 m	8.6 m	6.15%	0.17%	8.14 g/t	39.70 g/t	U-04	17.4 m	19.7 m	2.3 m	12.77%		4.60 g/t	14.65 g/t
A-062	59.3 m	61.1 m	1.8 m	6.92%		4.62 g/t	17.14 g/t		85.9 m	86.6 m	0.7 m	7.05%		37.68 g/t	78.09 g/t
A-063	113.7 m	114.3 m	0.6 m	17.55%		49.23 g/t	404.64 g/t	U-09	71.8 m	75.8 m	4.0 m	2.32%		4.32 g/t	12.43 g/t
	129.4 m	132.8 m	3.4 m	8.86%		8.88 g/t	68.16 g/t	SU-23	2.8 m	10.6 m	7.8 m	3.98%		3.33 g/t	20.54 g/t
	138.9 m	141.5 m	2.6 m	4.69%		4.04 g/t	11.14 g/t	SU-52	0.0 m	5.0 m	5.0 m	3.88%		3.01 g/t	19.82 g/t
A-065	121.6 m	125.7 m	4.6 m	7.67%		6.08 g/t	21.56 g/t	SU-59	0.0 m	4.1 m	4.1 m	5.40%		3.51 g/t	31.04 g/t
	139.8 m	144.5 m	4.7 m	2.80%		3.55 g/t	7.64 g/t	TA-87-27	31.1 m	32.3 m	1.2 m	5.60%		17.98 g/t	37.33 g/t
	164.7 m	167.2 m	2.5 m	3.13%		6.95 g/t	15.44 g/t	TA-87-40	81.1 m	83.5 m	2.4 m	10.05%		2.96 g/t	50.05 g/t
A-066	100.6 m	101.8 m	1.2 m	22.90%		36.65 g/t	39.73 g/t		91.4 m	94.2 m	2.8 m	10.82%		3.23 g/t	19.19 g/t
	159.8 m	168.8 m	9.0 m	6.26%		5.19 g/t	19.60 g/t	TA-90-50	65.5 m	70.1 m	4.6 m	4.12%		6.78 g/t	10.12 g/t
A-070	157.1 m	158.2 m	1.1 m	16.75%		10.96 g/t			84.6 m	87.5 m	2.9 m	3.90%		3.20 g/t	
A-072	188.7 m	190.9 m	2.2 m	5.08%		3.13 g/t			95.5 m	106.7 m	11.2 m	10.39%	0.10%	2.54 g/t	19.26 g/t
A-073	144.8 m	145.1 m	0.3 m	27.90%		32.88 g/t			114.0 m	129.5 m	15.5 m	6.57%	0.10%	8.05 g/t	23.58 g/t
A-076	126.3 m	129.8 m	3.5 m	11.07%		3.02 g/t		TA-90-51	197.4 m	200.0 m	2.6 m	5.39%	0.21%	3.52 g/t	20.10 g/t
A-083	94.3 m	96.3 m	2.0 m	4.45%		3.79 g/t	10.34 g/t	TA-90-52	201.2 m	203.3 m	2.1 m	5.21%		5.70 g/t	11.60 g/t
	119.4 m	132.6 m	13.2 m	4.99%		2.88 g/t	15.91 g/t	TA-90-56	81.0 m	84.4 m	3.4 m	5.75%		4.06 g/t	
A-084	130.3 m	142.8 m	12.5 m	4.58%		5.10 g/t	17.18 g/t		164.4 m	166.9 m	2.5 m	5.23%		6.18 g/t	
A-086	50.9 m	52.1 m	1.2 m	7.00%		15.07 g/t	59.60 g/t		215.7 m	219.6 m	3.9 m	6.74%		3.95 g/t	
A-103	56.4 m	59.4 m	3.0 m	5.84%		11.61 g/t		TLT-09	247.4 m	249.7 m	2.3 m			4.28 g/t	

### Joutel Compilation Map, Quebec





- Two former Copper, Zinc, Silver Mines (Poirier and Joutel Copper)
- One Former Gold Mine (Eagle Mine)
- Large exploration package including mines, showings and zones of alteration
- **Known Resources:** 
  - Joutel Mine: 242,800 t at 10.37% Zn
  - **Poirier Mine:**

West & Q Zones – 1,400,863 T @ 1.24% Cu and 9.77% Zn

East Lens - 300,000 T @ 8.06% Zn Main Zone – 534,000 T @ 2.5% Cu

**Eagle Mine:** 277,710 t @ 5.83 g/t Au

Note: All resources are historical and do not conform to current NI 43-101 standards and thus should not be relied upon

#### **GLOBEX MINING ENTERPRISES INC.**

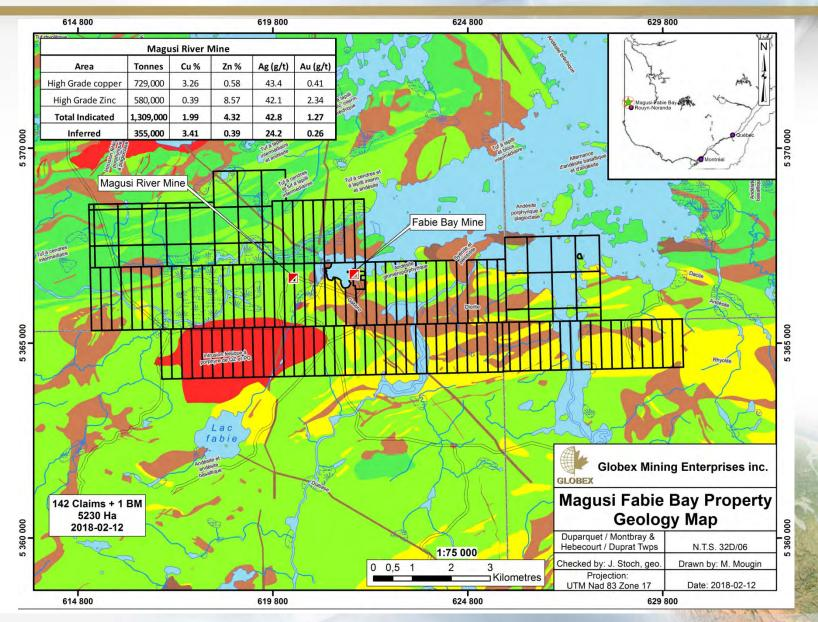
**JOUTEL PROJECTS (32E08)** 

Joutel and Poirier Townships, Quebec

May 2018

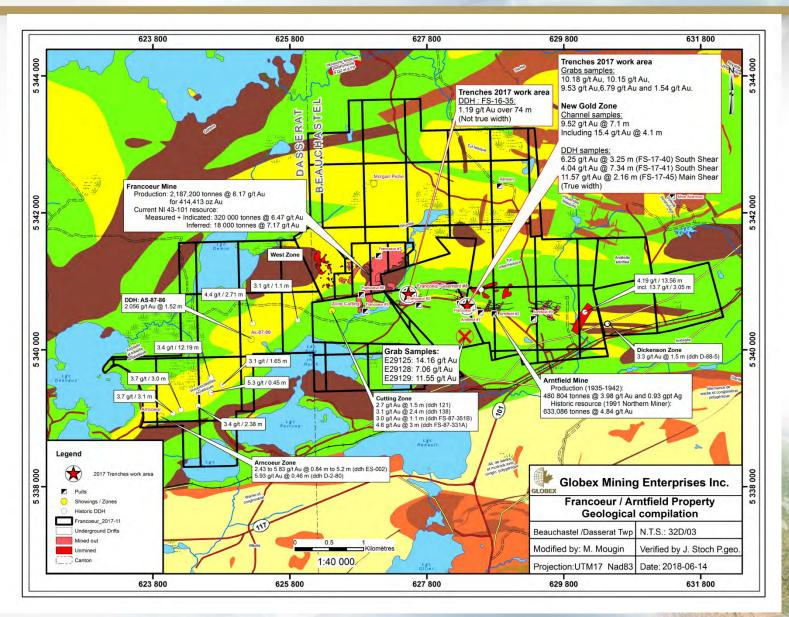
### Magusi-Fabie Bay Property, Quebec





#### Francoeur-Arntfield Mines Property





## Francoeur Mine Infrastructure





#### Montalembert Project, Quebec

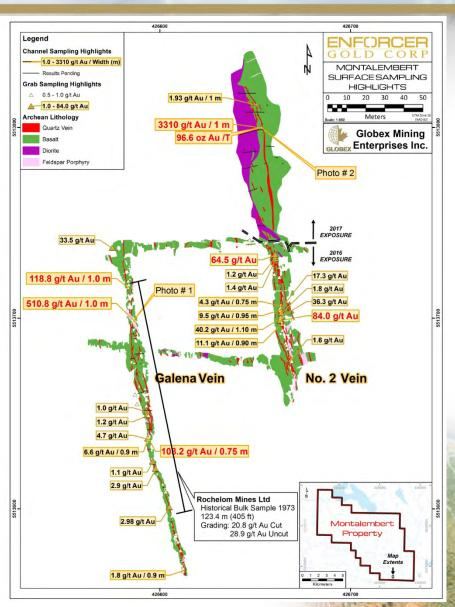


Photo #1



Photo #2

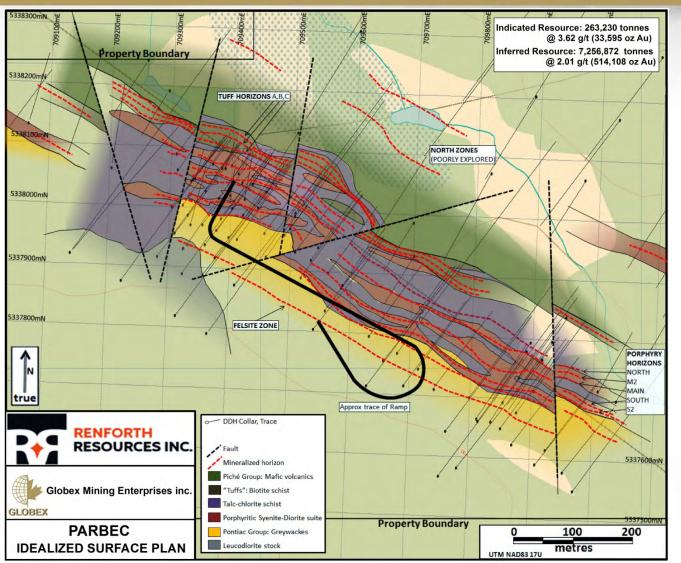




#### Parbec Property

Under Option with Renforth Resources Inc.

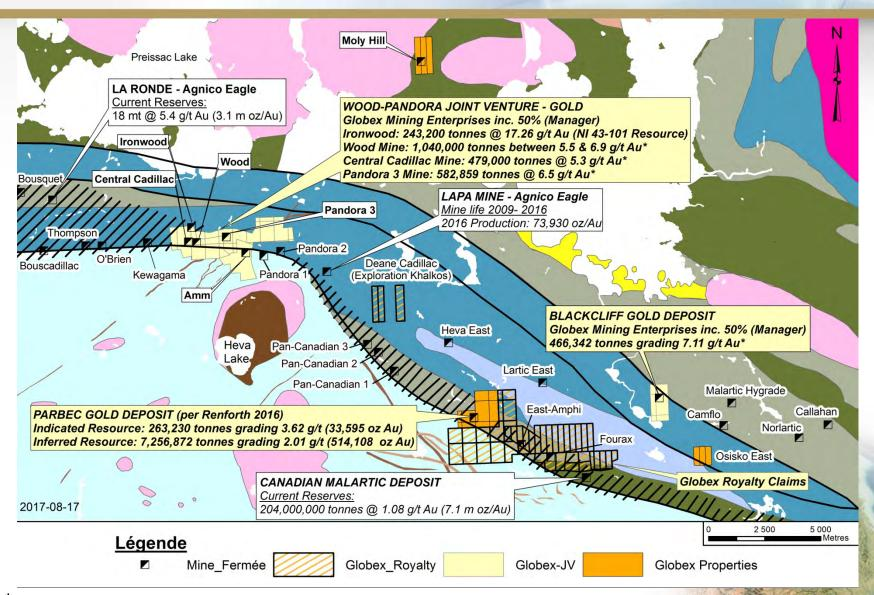




- Located approximately 5 km along strike to the Northwest of the large Canadian Malartic Gold Mine
- Underground access via a 580 m ramp
- 547,700 oz Au already defined
- Most of resource is within 200 m of surface
- Globex retains 2% **GMR**

## Cadillac-Malartic Mining Camp, Quebec



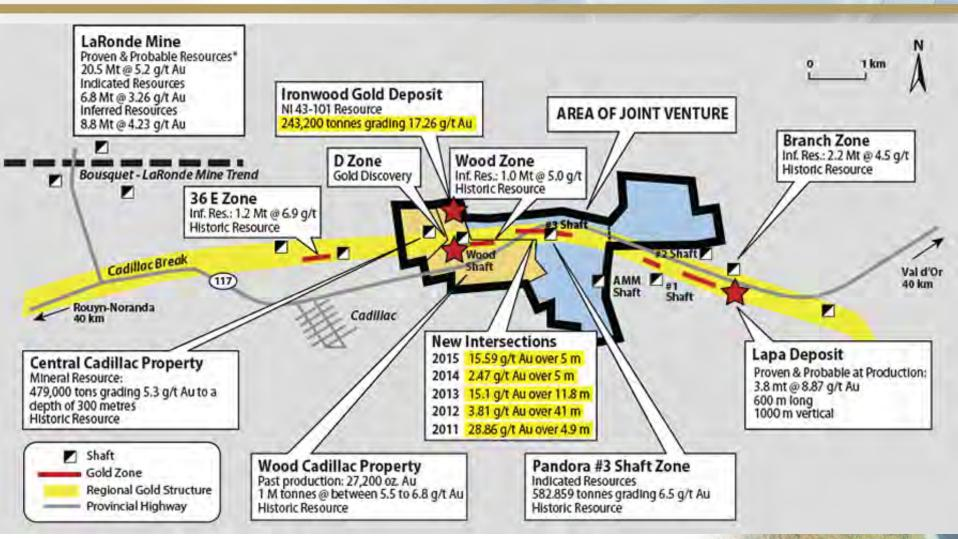


Historic resources have not been verified by Globex's geologists and should not be relied upon.

### Cadillac Gold Camp, Quebec

(Wood-Pandora Joint Venture)

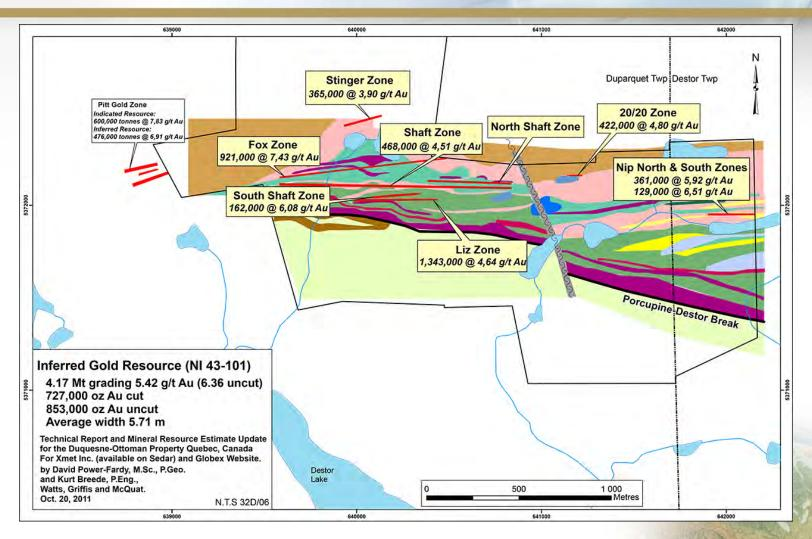




<sup>\*</sup>Ref. Agnico Eagle Mines

#### Duquesne West, Quebec (50%)

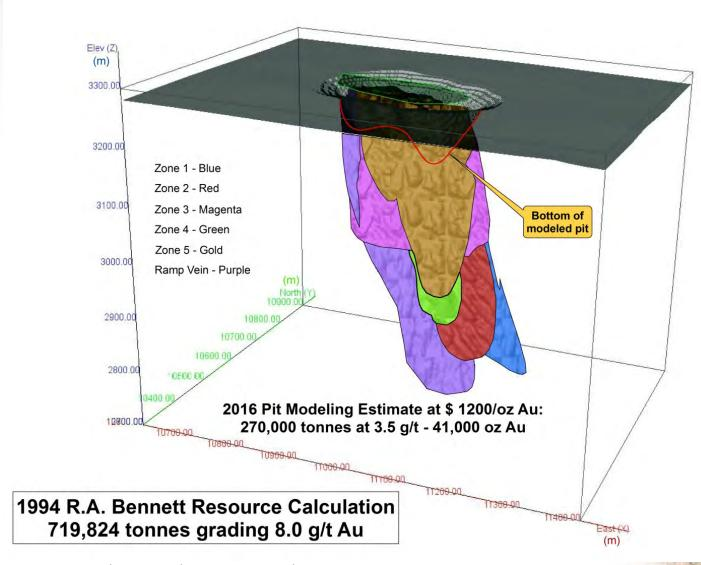




- Multiple gold zones adjoining and related to the Porcupine Destor Break
- Many gold zones open to depth

#### Ramp Project – Whittle Pit Design 2016 – 5 Zone

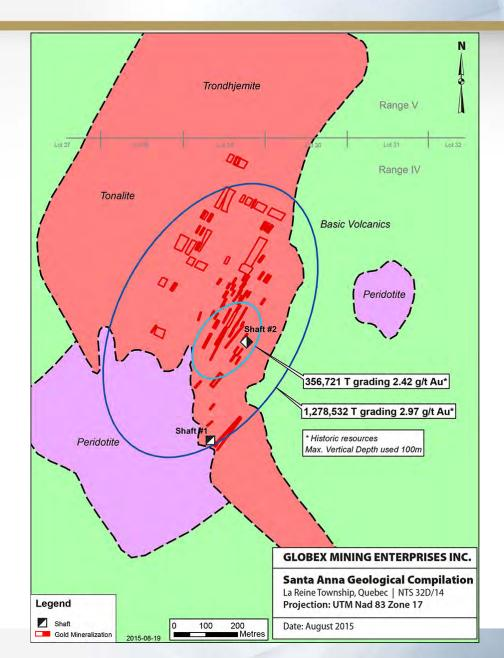




Source: RJK Exploration Ltd. 2016. Historical Non NI 43-101 Resources

### Santa Anna Property, Quebec

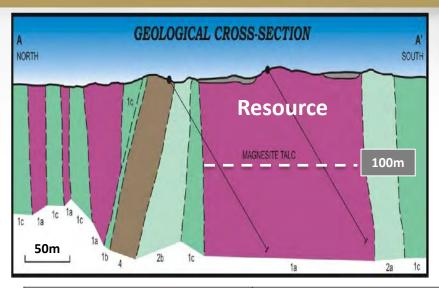


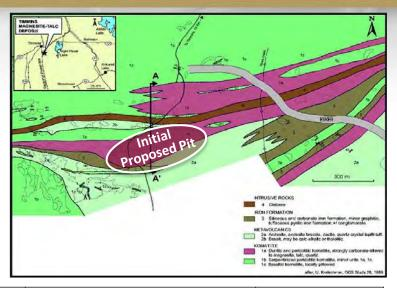


- Surface exposed gold silica zones
- Potential open pit?
- Potential fluxing ore?
- Accessible by paved and gravel, all season roads
- Minimal strip ratio
- Coarse free gold

### Timmins Talc-Magnesite Project, Ontario







Resource Category	Tonnage (t)	Magnesite (%)	Talc (%)
Indicated	12,728,000	52.1	35.4
Inferred	18,778,000	53.1	31.7

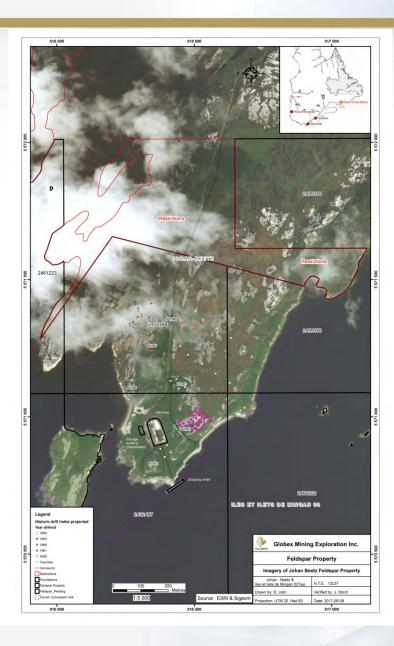
NI 43-101 resources

- Open-pittable deposit
- Simple separation metallurgy
- No environmental negatives (Arsenic, asbestos, etc.)
- High quality (brightness) talc targeting highest value market niches – Plastics, cosmetics, etc.

- Near Timmins, Ontario (Skilled labour, transport, energy, etc)
- Saleable secondary product MgO
- Targeting Wallboard Market among others
- Long mine life (+100 years)
- Mining Lease in place

### Feldspar Property, Johan Beetz, Quebec



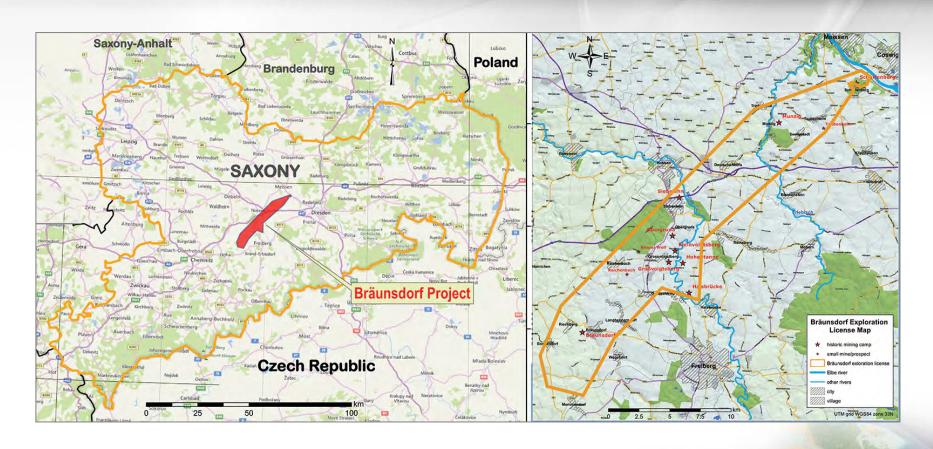


- Globex's Holdings
  - ✓ 2.5 % Gross Metal Royalty
  - ✓ 2,000,000 EnerSpar shares
- Potassic Feldspar
  - ✓ Projected NA demand by 2020 is 250,000 tonnes
- **Principal Uses** 
  - ✓ Ceramics
  - √ Tempered Glass

EnerSpar Corp - TSXV :ENER FSE : 5E0

## Bräunsdorf Silver Project, Germany





Approximately US \$500,000,000 of SILVER production 750 Years of Intermittent Production No Modern Exploration

#### **Unique Investment Opportunity**





**Principal Exploration Office** 

# Focus On The Value

- **FEW SHARES** outstanding and history of minimal stock dilution
- **EXPERIENCED**, fiscally prudent management
- **INCOME** from Royalties and Options
- **WE OWN** our property interests and exploration assets (offices, core facility, vehicles, core library, etc.)
- **NO DEBT**, funds available for exploration
- **LOW** Political Risk
  - Based in North America QC, ON, NS, NB, Nev., Tenn., Wash.
- **SPECIALIZED**, Experienced Board of Directors
  - 3 senior geologists
  - 1 mining accountant
  - 1 senior finance professional





**Thank You** 

Danke Merci

Meegwetch

www.globexmining.com